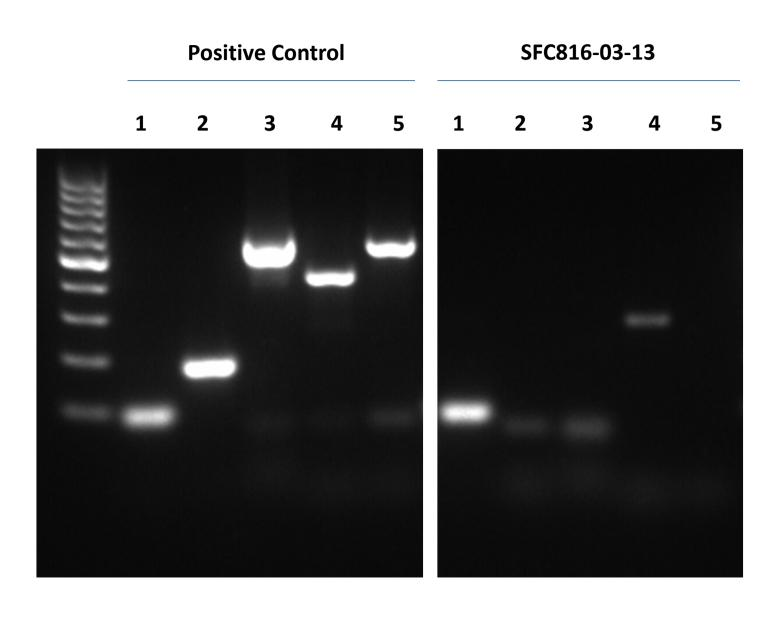
Certificate of analysis

SFC-816-03-13

Source of fibroblasts

Patient fibroblasts SF816-03 received from UOXF, April 2013

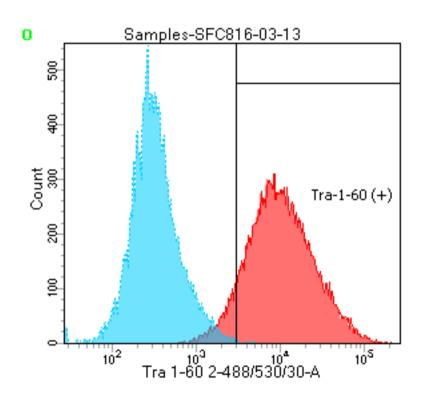


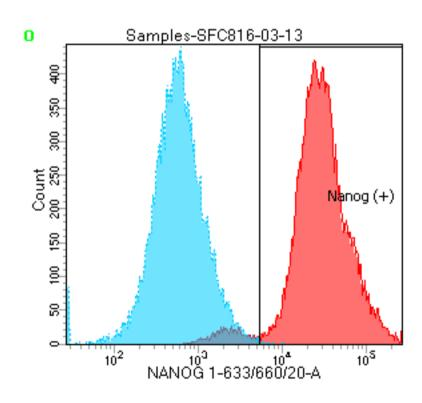
1 = GAPDH; 2 = SeV; 3 = c-Myc; 4 = Klf4; 5 = KOS

Flow cytometric analysis

TRA-1-60: 91.2%

NANOG: 95.1%





CytoSNP analysis

Identity to parent fibroblasts

Confirmed

Karyotype abnormalities

None detected

NOTES:

Accutase was used for freezing according to SOP16 but we have noticed this promotes neural differentiation and therefore we recommend to use EDTA for both expansion and freezing in user labs