# Certificate of analysis

SFC-803-03-02

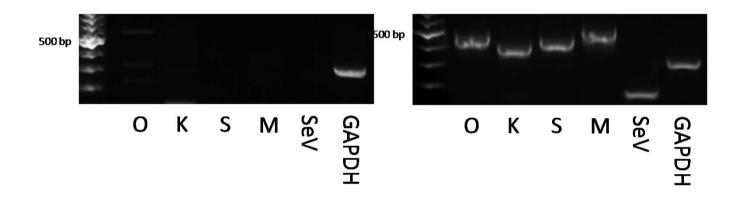
### Source of fibroblasts

Patient fibroblasts SF803received from UOXF, April 2013

### Sendai Clearance

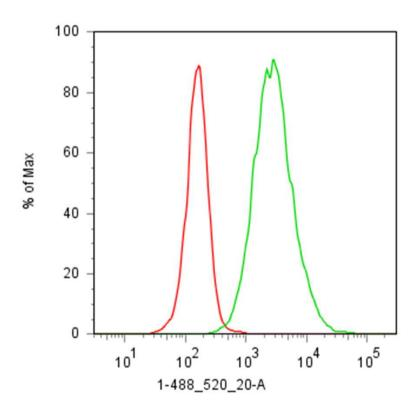
SFC803-03-02

Positive control

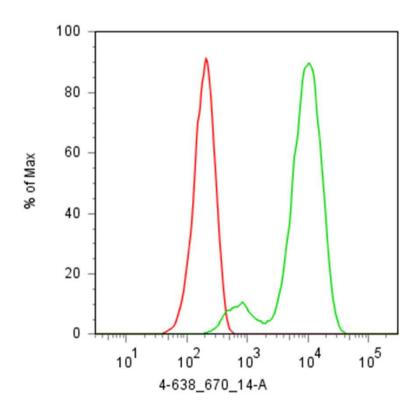


## Flow cytometric analysis

TRA-1-60: 89.9%



#### NANOG: 86.6%



## CytoSNP analysis

#### **Identity to parent fibroblasts**

confirmed

### **Karyotype abnormalities**

 Pass: minor allelic imbalance Chr19 also present in parent fibroblasts