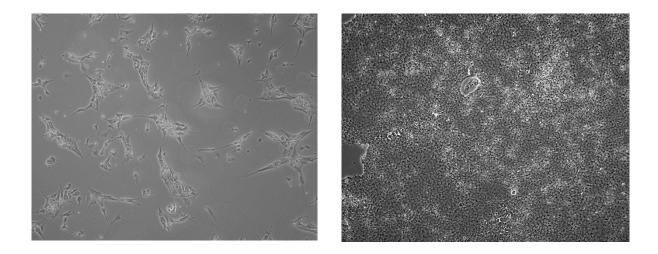
Certificate of analysis

SFC014-03-02 Signature: Katja Gassner Date: 27.11.2014 Supervisor signature: Lyle Armstrong Date: 27.11.2014 Source of fibroblasts and reprogramming information


- SF014 from UOXF
- Reprogrammed at UNEW
- Reprogrammed on 01/09/2014 at passage 6
- Cytotune 2

Viability post-thaw and Morphology according to SOP19 passage 11

- Cell count immediately post-thaw 1.6 x 10⁶
- Viability immediately post-thaw 83%
- Photo at 24h and 5 days post-thaw:



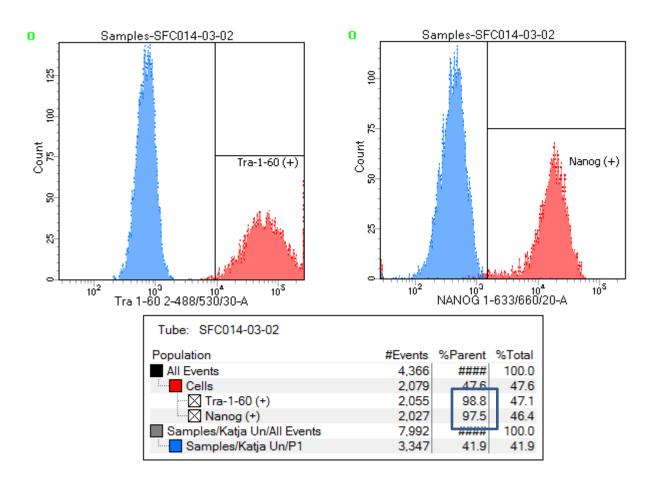
Sendai clearance: according to WP3 SOP15 undetectable at passage 11



Mycoplasma test: According to MycoAlert Lonza LT07-318 Undetectable at passage 11

Owner	KG				
Date	13/11/2014				
Cell name	14-03-02				
Α	0.024				
В	0.014				
B/A	0.583333333				
> 1.2		Mycoplasma Contaminated		Positive Control	Negative Control
0.9-1.2		Status Unknown - Restest within 24 hours		0.023	0.0662
0-0.9		Mycoplasma Free		0.9864	0.0048
				42.88695652	0.072507553

Flow cytometric analysis according to WP3 SOP 20 and 21 passage 11



SNP analysis according to WP3 SOP Preparation of DNA and RNA samples for Illumina arrays

- Passage 11
- Identity to parent fibroblasts confirmed
- Karyotype abnormalities: none detected
- For details and raw data see StemDB