

Stem Cell Core Facility

Validation of pluripotent differentiation potential

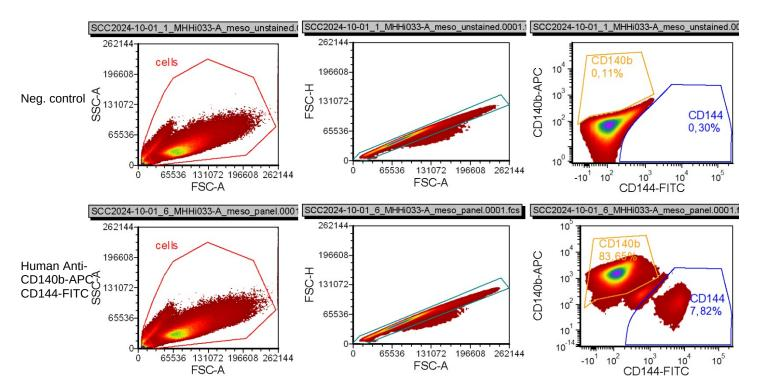
Cell line name	MHHi033-A
Bank ID	MB01
Passage No.	18
Date of testing	04.10.2024
Protocol	7.03.0 Validation of pluripotency capacity by Trilineage differentiation with Miltenyi kit

Method

Test was performed regarding the StemMACS Trilineage Differentiation Kit, human (MACS Miltenyi Biotec, Cat-No. 130-115-660). The 7-day assay enables direct differentiation of pluripotent stem cells into ecto-, meso and endoderm. The resulting cell population was measured by FACS analysis.

Result

Mesoderm

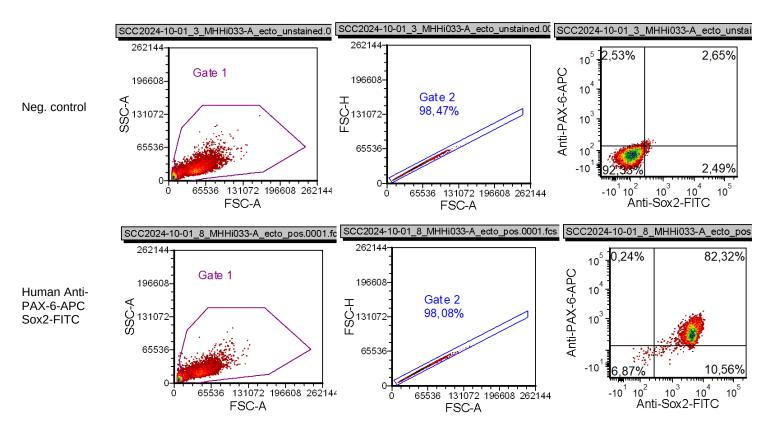




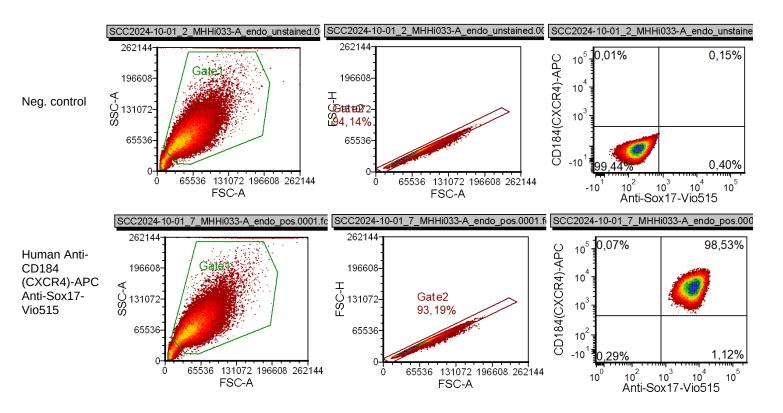
Stem Cell Core Facility

Validation of pluripotent differentiation potential

Ectoderm



Endoderm





Stem Cell Core Facility

Validation of pluripotent differentiation potential

Conclusion

The cell line shows potency to differentiate into mesoderm, ectoderm and endoderm lineages. The lineage markers CD140b, CD144 (Mesoderm), Sox2, Pax6 (Ectoderm) and Sox17, CD184 (Endoderm) showed positive FACS results.

Date: 08.10.2024