ULEIi001-A

Differentiation potential – Ektoderm

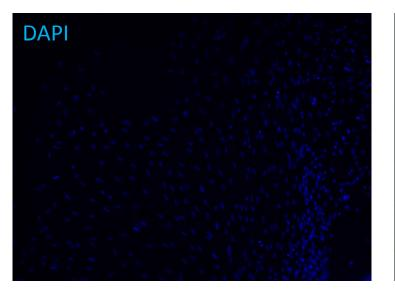
Spontaneous differentiation of embryoid bodies. Medium Essential 6 on Geltrex coated plates.

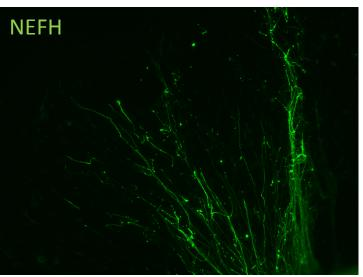
Antibodies:

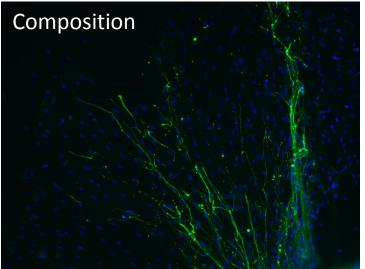
- Neurofilament heavy Novus Bio NB300-135 rabbit polyclonal
- Secondary antibody Thermo Scientific goat anti-rabbit AF 488 Negative control – Gibco Episomal hiPSC line (A18945 Life Technologies)

Immunochemical stains were performed by MS Aniela Skrzypczyk

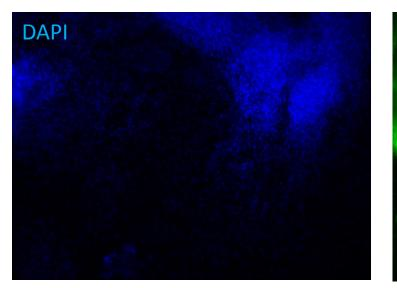
ULEIi001-A differentiation Ektoderm – NEFH (neurofilament heavy)

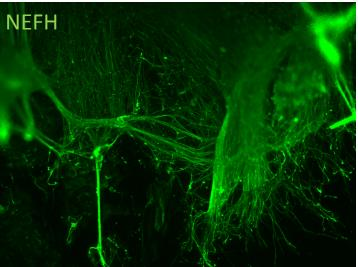


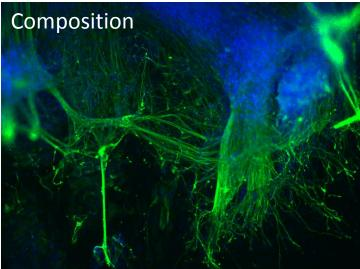




ULEIi001-A differentiation Ektoderm – NEFH (neurofilament heavy)







ULEIi001-A differentiation Ektoderm – NEFH (neurofilament heavy)

