Certificate of analysis

SFC106-03-02

Signature: Adriana Buskin Date: 15.05.2014

Supervisor signature: Linda Lako

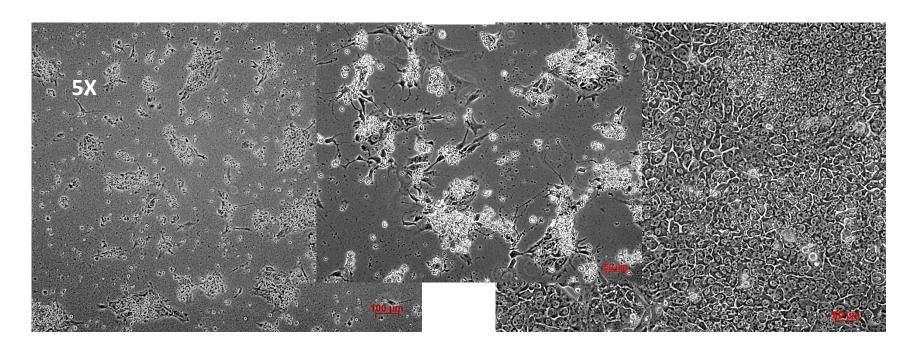
Date: 16.05.2014

Source of fibroblasts and reprogramming information

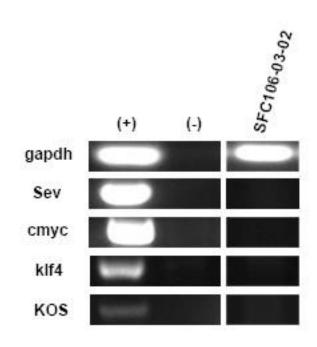
- SF106 from UOXF
- Reprogrammed at UNEW
- Reprogrammed on 16/01/2015 at passage 7
- Cytotune 2

Viability post-thaw and Morphology according to SOP19 passage 6

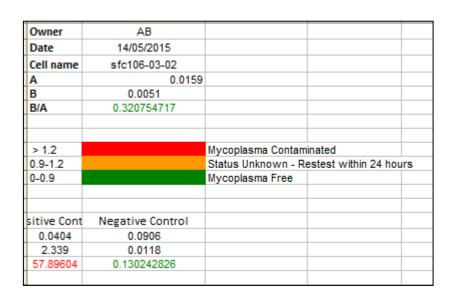
- Cell count immediately post-thaw 1.7 x 10⁶
- Viability immediately post-thaw 88%
- Photo at 24h post-thaw:



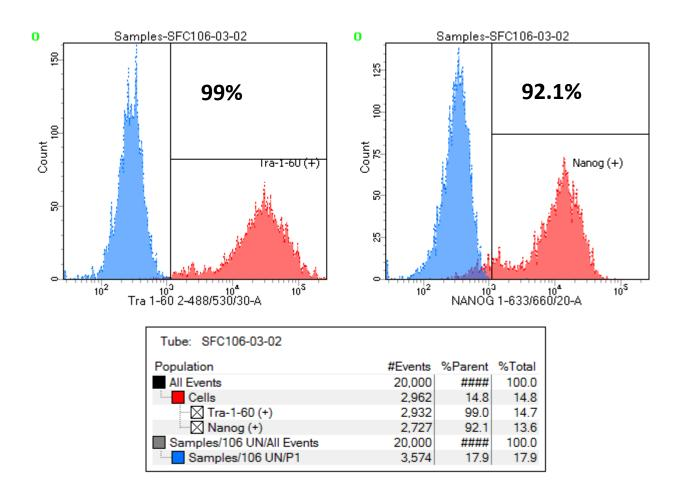
Sendai clearance: according to WP3 SOP15 undetectable at passage 6



Mycoplasma test: According to MycoAlert Lonza LT07-318 Undetectable at passage 6



Flow cytometric analysis according to WP3 SOP 20 and 21 passage 6



SNP analysis according to WP3 SOP Preparation of DNA and RNA samples for Illumina arrays

- Passage 6
- Identity to parent fibroblasts confirmed
- Karyotype abnormalities: none detected
- For details and raw data see StemDB