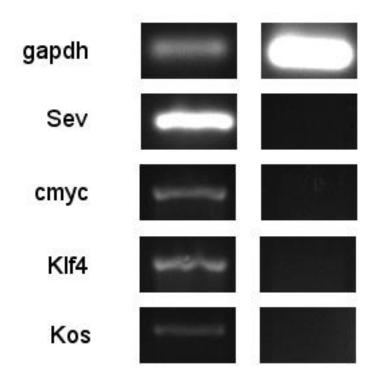
## Certificate of analysis

SFC-017-03-02

## Source of fibroblasts

SF017 fibroblasts delivered from Oxford November 2013

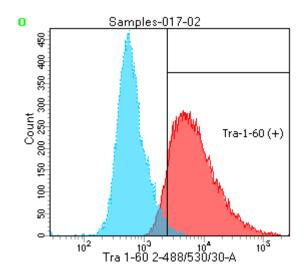
## Sendai Clearance

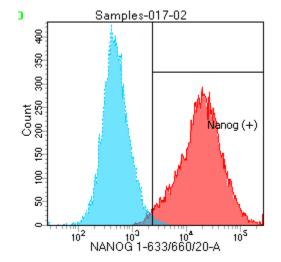


## Flow cytometric analysis

TRA-1-60: 90.4%

NANOG: 97.5%





# CytoSNP analysis

### Identity to parent fibroblasts

confirmed

#### Karyotype abnormalities

- Minor Chr8 deletion
- Major Chr17 amplification

### notes

- This clone is prone to differentiation if allowed to reach confluency
- Passage with EDTA for 2 minutes every 4-5 days