Certificate of analysis

SFC999-01-01

Signature: Dario Melguizo Sanchis

Date: 13.11.2015

Supervisor signature: Linda Lako

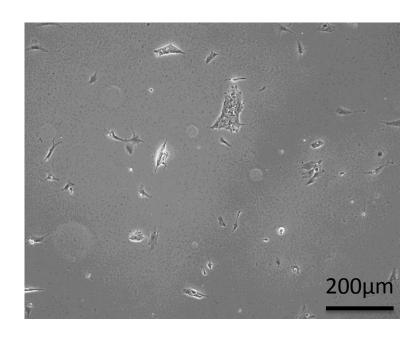
Date:15.12.2015

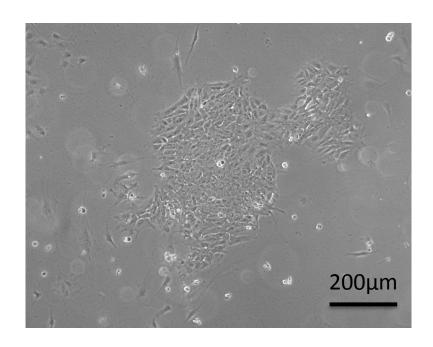
Source of fibroblasts and reprogramming information

- SF999 from UOXF 06/15
- Reprogrammed at UNEW
- Reprogrammed on 20/07/2015 at passage 7
- Cytotune 2 WP3 SOP22

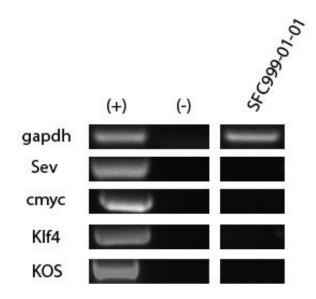
Viability post-thaw and Morphology according to SOP19 passage 10

- Cell count immediately post-thaw 1.3x10⁶
- Viability immediately post-thaw 85%
- Photo at 24h (left) and 4d (right) after post-thaw:





Sendai clearance: according to WP3 SOP15 undetectable at passage 10

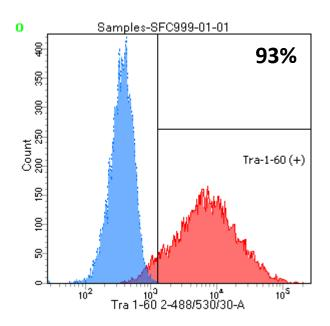


Mycoplasma test: Undetectable at passage 10

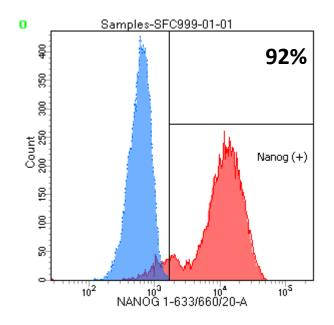


Flow cytometric analysis according to WP3 SOP 20 and 21 passage 10

Tra-1-60:



NANOG:



SNP analysis according to WP3 SOP Preparation of DNA and RNA samples for Illumina arrays

- Passage 10
- Identity to parent fibroblasts confirmed
- Karyotype abnormalities: none detected
- For details and raw data see StemDB

Comments

 Clone refractory to freezing. Thawing in 2 matrigel-coated wells of a 4 well-plate recommended to enhance cell growth.